
Year 11 Activity Survey Analysis

Sandwell MBC


Meeting the Duty to Participate

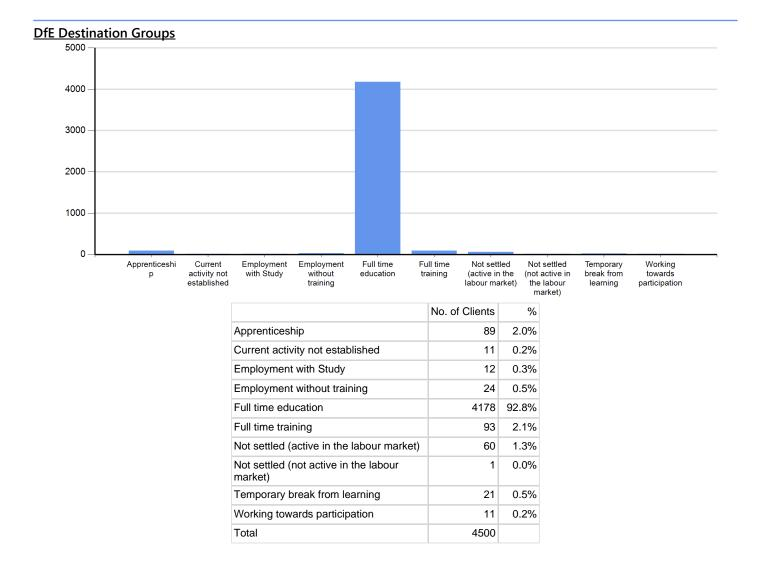
	No. of Clients	%
Meeting the Duty to Participate	4372	97.2%
Not Participating	96	2.1%
Temporary Break from Learning	21	0.5%
Working Towards	11	0.2%
Total	4500	



NEET Outcomes

	No. of Clients	%
EET	4409	98.0%
NEET	80	1.8%
Not Known	11	0.2%
Total	4500	





List of Destinations

	No. of Clients	%
2.01 School Sixth Form	1172	26.0%
2.02 Sixth Form College	202	4.5%
2.03 Further Education	2766	61.5%
2.07 Other post 16 education	29	0.6%
2.05 Special Post-16 Institutions	6	0.1%
2.10 In a Custodial Sentence (AGE 16 & 17 ONLY)	3	0.1%
3.07 Apprenticeships	89	2.0%
3.08 Full-time Employment with Study	11	0.2%
3.12 Employment without training	3	0.1%
3.11 Employment with non-accredited training	20	0.4%
3.13 Part Time Employment	3	0.1%
3.15 Self Employment	1	0.0%
3.09 Self Employment combined with Study	1	0.0%
4.01 EFA funded work based learning	81	1.8%
4.05 Other training (private training organisation)	12	0.3%
4.16 Re-engagement	10	0.2%
5.05 Working not for reward	2	0.0%
5.04 Those not yet ready for work or learning	9	0.2%
5.02 Start Date Agreed (RPA Compliant)	1	0.0%
5.01 Seeking employment - educ or trng only	46	1.0%
5.07 Teenage parents	4	0.1%
5.09 Illness	14	0.3%
5.06 Pregnancy	3	0.1%
5.11 Unlikely to be Economically active	1	0.0%
Year 11 Leaver Unknown(CCISONLY)	11	0.2%
Total	4500	
The above information has been compiled by Prospects on behalf of Sandwell MBC. Inf	intermetion required to proote this r	oport hoo hr

Of those remaining in Sixth Form...

	No. of Clients	%
remains in own sixth form	949	81.0%
chose to attend a different school	223	19.0%
Total	1172	

The above information has been compiled by Prospects on behalf of Sandwell MBC. Information required to create this report has been gathered from a number of sources. Prospects can accept no responsibility for any interpretation or action based on the information.